VERA User's Meeting 2019年12月13-14日 水沢VLBI観測所 岩手

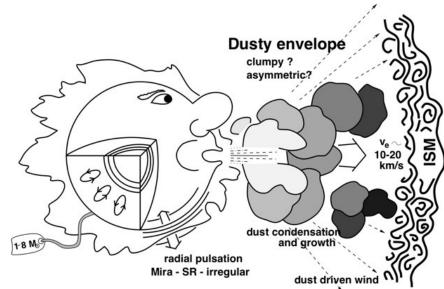
# Revealing evolutional relation of Miras and OH/IR stars based on VLBI astrometry

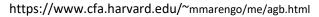
Akiharu NAKAGWA Kagoshima University

In a long term VLBI monitoring project of the Galactic Mira variables (Miras), we have determined annual parallaxes of dozen of Miras to a high degree of accuracy (better than 10%). From the measurements, we derived a period-Mk relation of the Galactic Miras as  $MK = -3.52 \log P + 1.09 \pm 0.14$  (Nakagawa et al. 2016). Recently, we found that some Miras are not so bright as expected from the relation. This may indicate that characteristics of Miras are different between in the Galaxy and LMC.

Now, we started 43GHz VLBI observations of OH/IR stars, particularly toward the sources showing its pulsation period longer than 500 days. Miras are though to become OH/IR stars as they evolve. By comparing properties of circumstellar matters in Miras and OH/IR stars revealed by VLBI imaging, we want to confirm its evolutional relation.

We compiled astrometric measurements form VLBI and Gaia DR2 for ~40 long period variables. We think that VLBI gives better parallax estimation than Gaia when its distance is further than 190 pc.





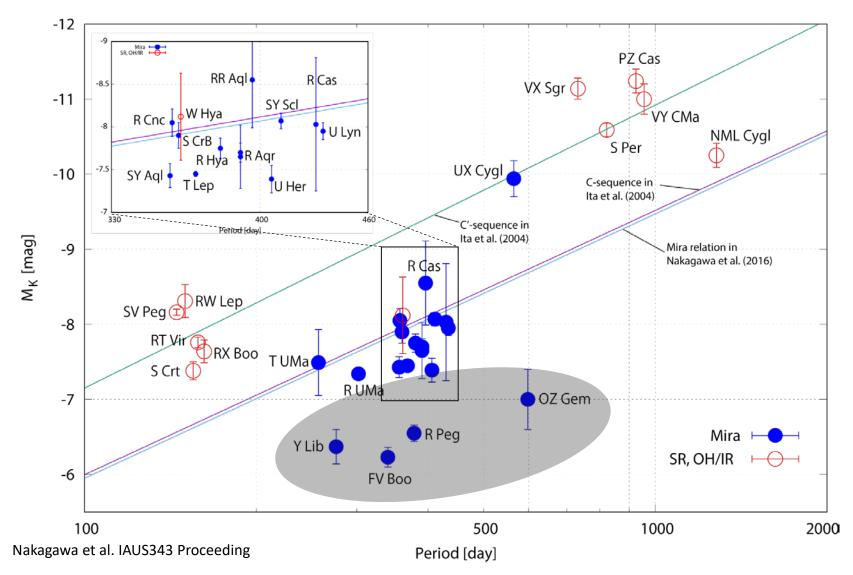
LPVs

- Initial Mass :  $0.8 8 M_{\odot}$
- Period : 100 1000 d
- Mass loss → Chemical evolution
- · P-L relation  $\rightarrow$  Usage of distance estimator

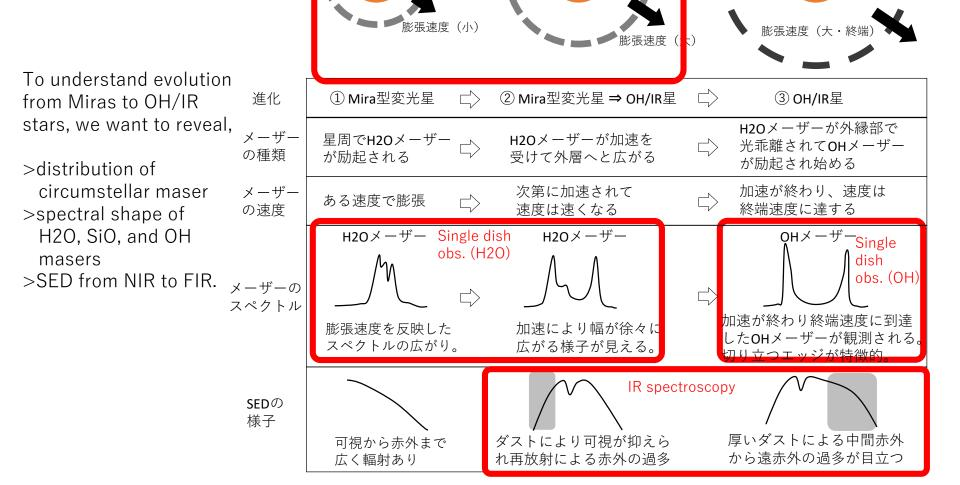
In the compilation of 65 project sources, we have measured parallaxes for  $\sim$ 30 sources using VERA (red colored sources). Recently, we started new observation of OH/IR stars to compare characteristics between Miras and OH/IR stars.

ID	Src.	Туре	R.A.	Dec.	ID	Src.	Туре	R.A.	Dec.
1	W Hya	SR	13h49m01.9980s	-28d22m03.488	34	V353_Pup	SR	07h46m34.1510s	-32d18m16.260
2	Т Lер	Mira	05h04m50.7999s	-21d54m16.500	35	HU_Pup	SR	07h55m40.1600s	-28d38m54.840
3	RX_Boo	SR	14h24m11.5998s	+25d42m13.000	36	HS_UMa	LPV	11h35m30.70408s	+34d52m04.1775
4	S_Crt	SR	11h52m45.1000s	-07d35m48.100	37	R_LMi	Mira	09h45m34.28304s	+34d30m42.7839
5	AP Lyn	Mira	06h34m33.8999s	+60d56m26.199	38	BX_Eri	SR	04h40m32.754s	-14d12m02.39
6	R UMa	Mira	10h44m38.3999s	+68d46m32.298	39	V637_Per	SR	03h54m02.28s	+36d32m17.6
7	WX_Psc	Mira	01h06m25.8998s	+12d35m53.000	40	U_CVn	Mira	12h47m19.61s	+38d22m30.5
8	Z Pup	Mira	07h32m38.1000s	-20d39m29.199	41	RU_Hya	Mira	14h11m34.39861s	-28d53m07.4089
9	SY Scl	Mira	00h07m36.2000s	-25d29m40.000	42	NSV17351	OHIR	07h07m49.38s	-10d44m05.9
10	Y Lib	Mira	15h11m41.2999s	-06d00m41.399	43	R_Peg	Mira	23h06m39.16689s	+10d32m36.0892
11	VX UMa	Mira	10h55m39.8999s	+71d52m09.800	44	R_Hya	Mira	13h29m42.78187s	-23d16m52.7747
12	GX Mon	Mira	06h52m46.8999s	+08d25m19.000	45	OH127.8	OHIR	01h33 51.21s	+62d26m53.2
13	U Lyn	Mira	06h40m46.5000s	+59d52m01.600	46	NSV25875	OHIR	22h19m27.48s	+59d51m21.7
14	T UMa	Mira	12h36m23.5000s	+59d29m13.000	47	UU_Peg	Mira	21h31m04.156s	+11d09m13.24 92
15	S CrB	Mira	15h21m24.0000s	+31d22m02.600	48	R_Cas	Mira	23h58m24.87336s	+51d23m19.7011
16	SW Lib	Mira	15h55m33.3999s	-12d51m05.099	49	S_Ser	Mira	15h21m39.53475s	+14d18m53.1002
17	FS Lib	Mira	16h00m23.8000s	-12d20m57.500	50	W_Leo	Mira	10h53m37.43245s	+13d42m54.3666
18	IRC-20540	Mira	19h08m56.0000s	-22d14m19.399	51	OH32.8-0.3	OHIR	18h52m24.682333s	-00d14m57.612
19	IRC+10374	Mira	18h43m36.7000s	+13d57m22.800	52	V391CYG	Mira	19h40m52.394300s	+48d47m41.52658
20	Х Нуа	Mira	09h35m30.3000s	-14d41m28.600	53	RAFGL5201	OHIR	06h34m28.052569s	-05d03m42.85697
21	R Cnc	Mira	08h16m33.7999s	+11d43m34.500	54	OH83.4-0.9	OHIR	20h50m58.619647s	+42d48m11.44793
22	FV_Boo	SR	15h08m25.8000s	+09d36m18.199	55	OH141.7+3.5	OHIR	03h33m30.618480s	+60d20m08.85024
23	RU_Ari	SR	02h44m45.5000s	+12d19m03.000	56	CU_Cep	OHIR	22h11m31.882483s	+57d02'17.46857''
24	RW_Lep	SR	05h38m52.7000s	-14d02m27.199	57	DU_Pup	Mira	07h35m03.978770s	-23d59'14.80023''
25	BW_Cam	Mira	05h19m52.5600s	+63d15m55.798	58	RAFGL2445	OHIR	19h44m07.000754s	+35d14'08.25184"
26	BX_Cam	Mira	05h46m44.2999s	+69d58m24.199	59	OH39.7+1.5	OHIR	18h58m30.094784s	+06d42'57.69806"
27	U_Ori	Mira	05h55m49.2000s	+20d10m30.699	60	EUAND	С	23h19m58.881502s	+47d14'34.57638"
28	QX_Pup	Mira	07h42m16.8298s	-14d42m52.100	61	AWTAU	Mira	05h47m30.209209s	+27d08'12.40939"
29	RS_Vir	Mira	14h27m16.3998s	+04d40m41.100	62	117411-3154	Mira	17h44m24.003874s	-31d55'35.42862"
30	SY_AqI	Mira	20h07m05.4000s	+12d57m06.299	63	OH26.5+0.6	OHIR	18h37m32.51s	-05d23'59.2"
31	SV_Peg	SRb	22h05m42.0850s	+35d20m54.536	64	OH42.3-0.1	OHIR	19h09m07.466221s	+08d16'22.70258"
32	R_Tau	Mira	04h28m18.0000s	+10d09m44.798	65	TXCAM	Mira	05h00m51.156996s	+56d10'54.09311"
33	OZ_Gem	Mira	07h33m57.7500s	+30d30m37.798					

Period-Mk diagram of the Galactic Miras. In conversions from mk to Mk, we use distances determined from VERA observation. In the shaded area, we found some Miras which represent smaller Mk magnitude than those expected from the known P-Mk relation. In a study by Urago et al.(in prep), they try to explain reasons of this effect.



## Observations of LPVs to study evolution from Miras to OH/IR stars



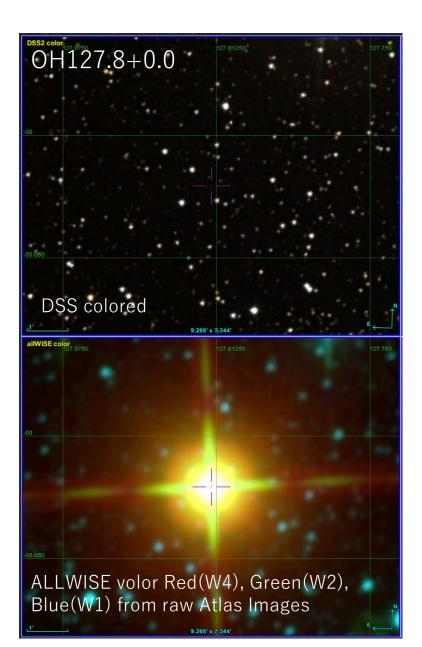
H2O maser

OH maser

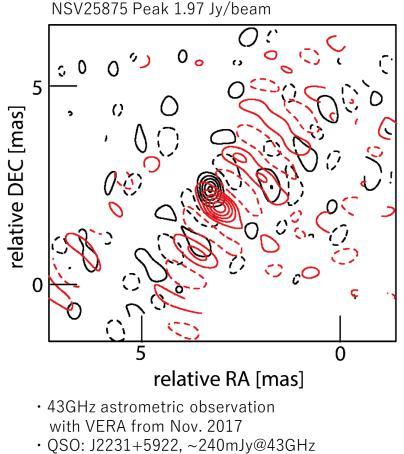
VLBI obs. iamging

H2O maser

## VLBI observation of extreme-OH/IR stars

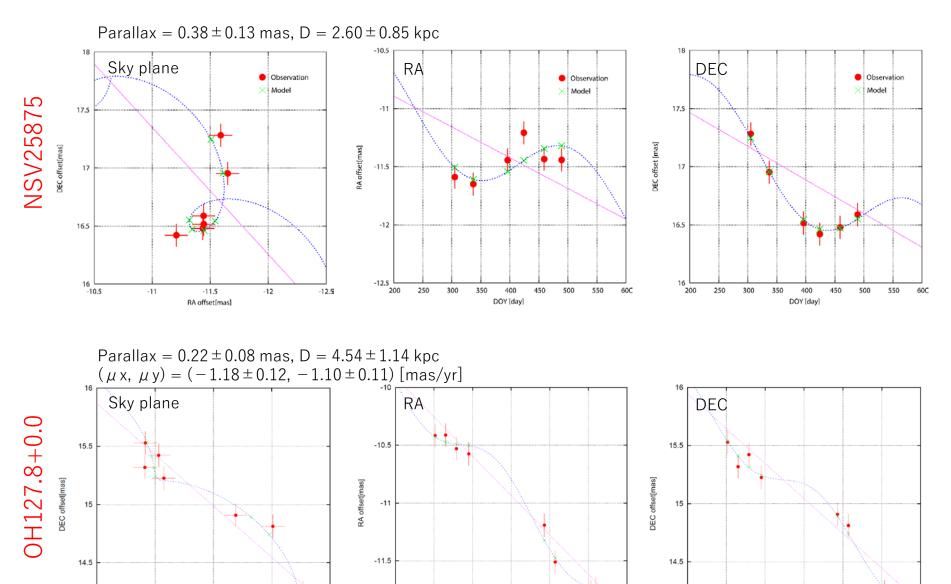


In parallax measurements of deeply enshrouded sources, VLBI can be a powerful tool. We started VLBI observations of an extreme-OH/IR star NSV25875 using the VERA at 43GHz.



• SiO maser (v=2), S/N=10

#### Phase referencing observation @43GHz, 2Gbps (512MHz BW for QSO)



DOY [day]

-12

-12

DOY [day]

-10

-10.5

-11

RA offset[mas]

-11.5

## Acceleration of H2O maser in NSV17351

LSR velocity [km s-1]

From 45 years data in literature, we found acceleration of H2O maser in NSV17351.

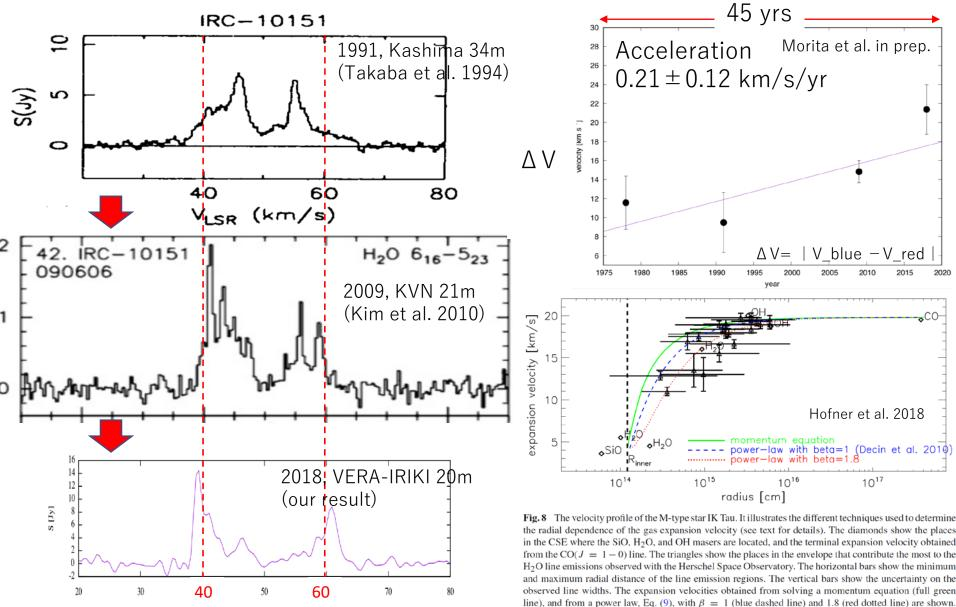
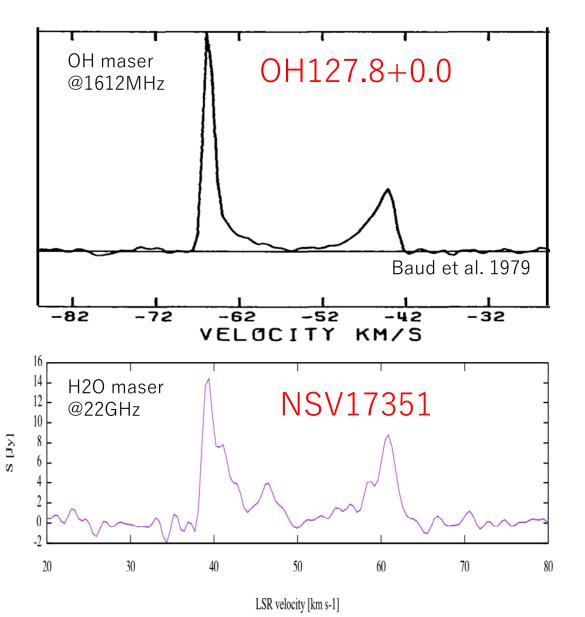


Image reproduced with permission from Decin et al. (2010), copyright by ESO

Similarity of spectrums, H2O and OH maser



## Similar characteristics between H2O and OH

- Steep edges
- U-shaped hollow

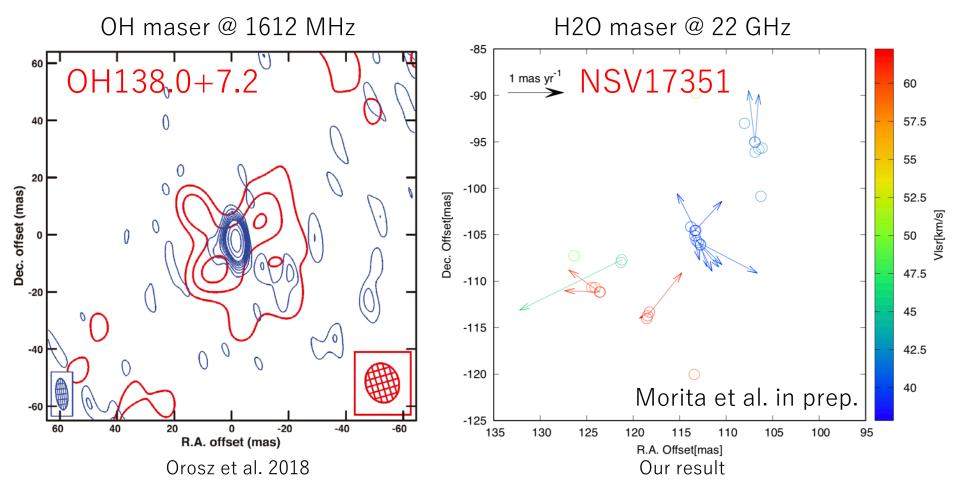
<Hypothesis> H2O gas in NSV17351 has experienced an acceleration and reached a terminal velocity in the last 45 years.

H2O shell radius at the terminal velocity is calculated to be >65 au.

Morita et al. in prep.

## Similarity of positions between H2O and OH maser also supports the hypothesis

Bluest emission was found at an assumed stellar position.



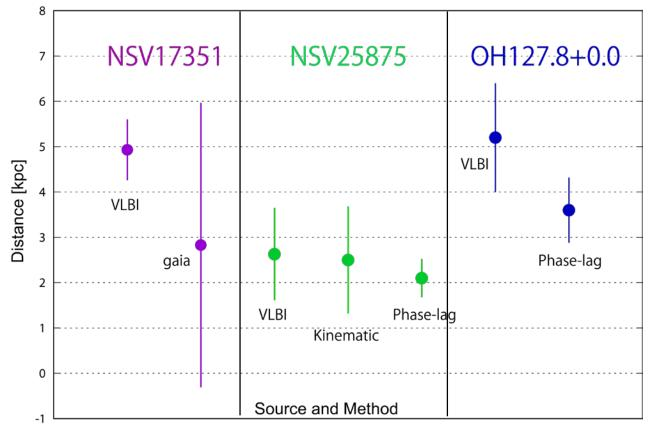
...However, sky plane motion of the bluest masers are puzzling.

## Distances of three Extreme-OH/IR stars

• VLBI Parallax (< 10%)

#### Methods:

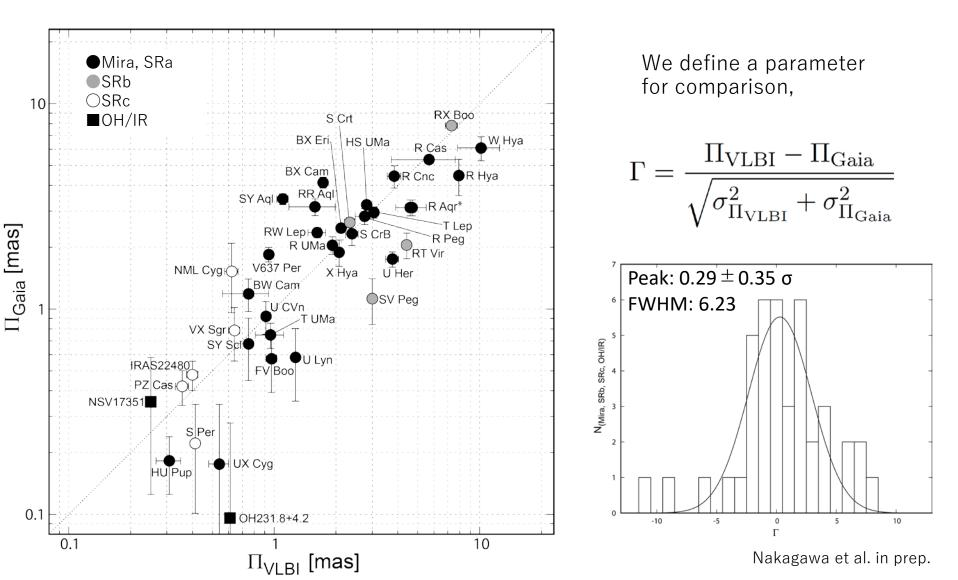
- · Gaia DR2 parallax (invisible or weak, diffuse)
- Phase-lag method (20% accuracy)
- Kinematic distance (factor of 2, Reid et al. 1991)



Phase-lag distances from Engels et al. 2015

## VLBI and Gaia : Parallax

To evaluate difference of parallax measurements from VBLI and Gaia, we introduced a parameter  $\Gamma$ . From the histogram, we could not find clear systematic difference between VLBI and Gaia.

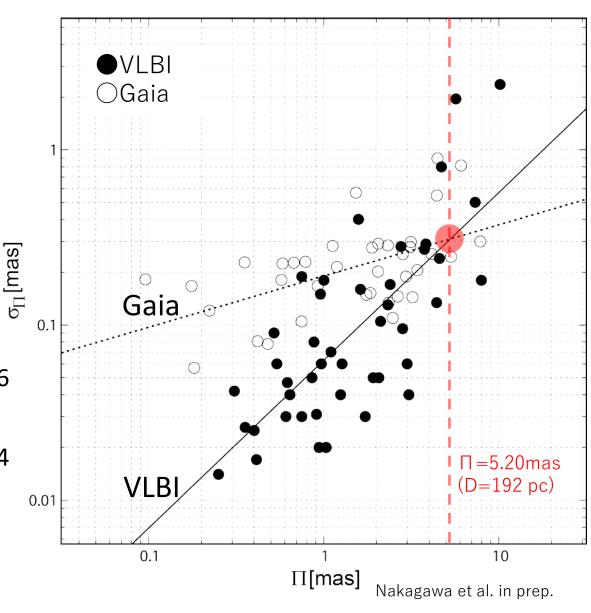


### VLBI and Gaia : Parallax vs error

In the right figure, parallaxes and its formal errors are presented. Filled and open circles indicate measurements from VLBI and Gaia, respectively. From linear fitting, we obtained two lines and presented them with two types of lines. They cross at  $\Pi$  =5.20 mas (corresponding distance = 192pc). In observation of parallax smaller than 5.20 mas, VLBI is more useful than Gaia.

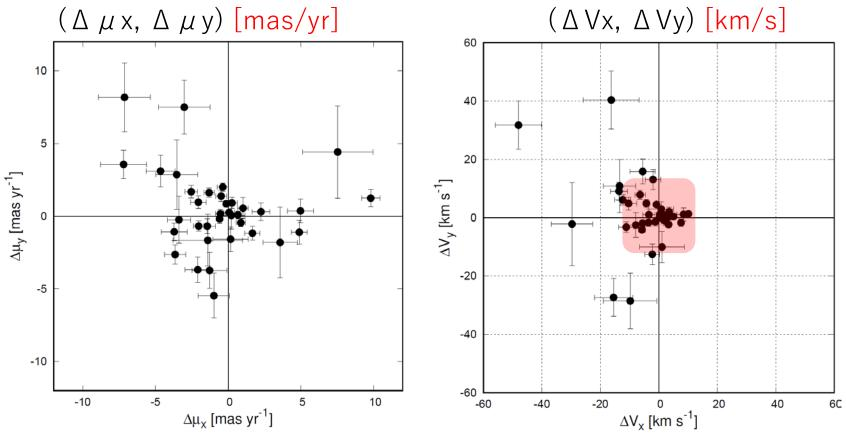
 $y=(0.29\pm0.07)Log\Pi-0.72\pm0.04$ 

D>190 pc : VLBI is more reliable D<190 pc : Gaia is more reliable



## VLBI and Gaia : Comparison of proper motion

Difference of systemic angular motions and corresponding velocities are presented. In angular motion plane, differences of large part of the sources fall within 5mas/yr. We converted the angular motion to velocities using parallaxes from VLBI, then presented the velocity difference in right panel. Large part of the source fall within velocity range of  $\pm 15$ km/s. This velocity scale is almost same as that of outflow velocity of circumstellar matters in long period variables.



Nakagawa et al. in prep.